

an entertainment company

Regd. Office: Mukta House, Behind Whistling Woods Institute, Filmcity Complex,

Goregaon (East), Mumbai - 400 065. TEL .: 91-22-3364 9400



24<sup>th</sup> May, 2018

**BSE** Limited

Phiroze Jeejeebhoy Towers, 1st Floor, Dalal Street, Mumbai – 400 001

National Stock Exchange of India Limited Exchange Plaza, Bandra Kurla Complex, Bandra (East), Mumbai – 400 051

Kind Attn: Corporate Relations Department

Sub: Outcome of the Board Meeting and Results for quarter and year ended 31st March, 2018

Dear Sirs,

Further to our letter dated 14th May 2018, and pursuant to the Regulation 30 of Securities and Exchange Board of India (Listing Obligations and Disclosure Requirements) Regulations, 2015, we wish to inform you that the Board of Directors of the Company at its meeting held today viz., 24th May, 2018 have considered and approved the Audited Standalone and Consolidated Financial Results along with segment wise results of the Company for the year ended 31st March, 2018 in pursuance to SEBI (Listing Obligations & Disclosure Requirements) Regulations, 2015.

Pursuant to Regulation 33 of the SEBI (Listing Obligations and Disclosure Requirements) Regulations, 2015, we enclose herewith the following:

- 1. Audited Standalone and Consolidated Financial Results for the quarter and year ended March 31, 2018.
- 2. Independent Auditor's Report on the Audited Standalone and Consolidated Financial Results for the quarter and year ended March 31, 2018.

The meeting of the Board of Directors of the Company commenced at 11.30 am and concluded at 3: 55 pm.

You are requested to take the same on record.

Thanking you,

Yours Faithfully,

For and on behalf of


Mukta Arts Limited

Monika Shah

Company Secretary

Encl: As above.


MU	CTA ARTS LIMITED							
CIN:	L92110MH1982PLC028180							84.1
Reg	d. Office: Mukta House, Behind Whistling Woods Institute, Film City Complex, Goregaon (E), N	Aumhai-400 065						
Part	1 - Statement of Audit -d C - It I - I - I - I - I - I - I - I - I	VIUITIDAI-400 003						
	1 - Statement of Audited Consolidated Financial Results for the Quarter and Year ended 31 N	March 2018						
				Ch. d.l.				pt per share data)
S.No				Standalone			Consoli	
5.140	Particulars		3 Months Ended		12 Month	s Ended	12 Month	s Ended
		March 31, 2018	December 31, 2017	March 31, 2017	March 31, 2018	March 31, 2017	March 31, 2018	March 31, 2017
		(Audited)	(Unaudited)	(Audited)	(Audited)	(Audited)	(Audited)	(Audited)
1	Povenue from analism						1	
2	Revenue from operations Other Income	305.51	304.97	1,554.72	1,150.03	5,932.89	12,431.48	9,961.34
3	Total Revenue	261.80	282.63	635.69	1,447.51	1,208.35	1,088.82	940.98
	rotal Nevellue	567.31	587.60	2,190.41	2,597.54	7,141.24	13,520.30	10,902.32
4	Expenses							
	a) (Increase)/ decrease in stock in trade	_		52.42		40.75	(3.64)	40.75
	b) Purchase of food and beverage	-		24.94		281.24	1,529.91	865.01
	c) Distributor and producer's share	2.06	0.30	406.48	2.87	1,490.95	1,903.36	1,505.32
	d) Other direct operation expenses	-	-	(70.21)		(78.42)		(78.24)
	e) Employee benefits expense	100.87	129.51	319.64	496.20	1,112.71	2,578.26	2,025.60
	f) Finance costs	176.44	165.55	189.23	684.97	634.11	1,112.85	871.25
	g) Depreciation of tangible assets	81.20	61.76	201.17	271.47	704.78	1,261.46	1,179.42
	h) Other expenses	319.14	211.08	813.44	966.83	2,718.69	5,768.70	5,142.46
	Total expenditure	679.71	568.20	1,937.11	2,422.34	6,904.81	13,973.08	11,551.56
_5	Profit/ (loss) before tax (3-4)	(112.40)	19.40	253.30	175.20	236.43	(452.77)	(649.23)
6				79-100-100-100				
-	Current tax	7.16	•	94.32	72.52	94.32	71.90	94.32
-	Deferred tax	(30.83)	3.03	5.86	(46.61)	17.87	(48.01)	32.78
-/	Profit/ (loss) from ordinary activities after tax	(88.73)	16.37	153.12	149.29	124.24	(476.66)	(776.33)
8		/00.73\	16.27	452.42	140.20	124.24	(2.64)	(8.63)
9	Other Comprehensive Income (net of tax)	(88.73)	16.37	153.12 6.92	0.04	124.24 6.92	(474.03) 6.81	(767.70) (0.12)
-	Total Comprehensive Income for the period (transferred to BS- Other Equity)	(88.77)	16.37	146.20	149.25	117.32	(480.84)	(767.82)
	Total comprehensive meaning for the period (transferred to bs- other equity)	(00.77)	10.57	140.20	143.23	117.52	(400.04)	(107.02)
12	Basic and diluted earning per share (EPS) (not annualised)	(0.39)	0.07	0.65	0.66	0.52	(2.13)	(3.40)
		(0.00)						
	Part II							
A	Particulars of shareholdings							
1	Public shareholding							
	a) Number of shares	6,691,910	6,691,910	6,691,910	6,691,910	6,691,910	6,691,910	6,691,910
	b) Percentage of shareholding	29.63%	29.63%	29.63%	29.63%	29.63%	29.63%	29.63%
2	Promoter and promoter group shareholding							
	a) Pledge / encumbered							
_	i) Number of shares		-	-	-	• I	-	***
-	ii) % of shares (as a % of the total shareholding of		•	-	-		-	•
-	promoter and promoter group)							
_	iii) % of shares (as a % of the total share capital of		-			• 1	-	
	the Company)							
-	b) Non encumbered	15,889,290	15,889,290	15,889,290	15,889,290	15,889,290	15,889,290	15,889,290
-	i) Number of shares	13,003,230	20,000,200	10,000,200	20,000,200	20,000,200	20,000,200	20,000,200
	ii) % of shares (as a % of the total shareholding of	100%	100%	100%	100%	100%	100%	100%
-	promoter and promoter group) iii) % of shares (as a % of the total share capital of	20070	200,0	200/0	200,0	20070	20070	20070
-	the Company)	70.37%	70.37%	70.37%	70.37%	70.37%	70.37%	70.37%
	the company)							
В	Investor complaints							
†	Particulars				AWI			
	Pending at the beginning of the quarter				Nil			
	Received during the quarter				Nil			
-	Disposed off during the guarter				1 100		The state of the s	
	Disposed off during the quarter  Remaining unresolved at the end of the quarter		1 1 1 1 1 1 1 1 1 1 1 1 1 1 1 1 1 1 1		Nil			



	Segment - wise Revenue, Results, Assets and Liabilities							
	Segment - Wise Revenue, Results, Assets and Lide in the							(Rs in
				Ctandalono			Conso	lidated
				Standalone	12 Mont	ths Ended	12 Mont	hs Ended
			3 Months Ended		12 1010111	IIIS Ended		
No	Particulars	March 31, 2018	December 31, 2017	March 31, 2017	March 31, 2018	March 31, 2017	March 31, 2018	March 31, 2
		(Audited)	(Unaudited)	(Audited)	(Audited)	(Audited)	(Audited)	(Audited
		(Madice)						
_1	SEGMENT REVENUE	16.42	42.08	105.37	130.25	177.40	130.25	17
	Software division	20.46	7.11	19.01	37.38	44.12	37.38	4
	Equipment division (including other income)	-	-	1,221.80		4,722.96	7,668.84	4,72
	Theatrical exhibition division	-	-	-	-	•	4,006.67	3,45
	Education	418.28	255.78	48.61	1,132.05	941.46	1,132.05	94
	Others	455.16	304.97	1,394.79	1,299.68	5,885.94	12,975.19	9,33
	Total	-	-	-	•	-	-	
	Less: Inter segment revenue  Net sales/ Income from operation	455.16	304.97	1,394.79	1,299.68	5,885.94	12,975.19	9,33
	Net sales/ income from operation							
2	SEGMENT RESULTS							
	Profit/ (loss) before tax and finance costs							
	from each Segment		*					
	Software division	(423.15)	(53.14)	(376.45)	(596.31)	(550.60)		(55)
	Equipment division	(4.42)	(12.56)	11.65	(24.06)	(4.42)	(24.06)	
	Theatrical exhibition division	•	-	19.65	-	46.62	(528.66)	
	Education	•	•	N <b>=</b> 0		-	570.01	457
	Others	88.64	214.88	140.35	733.02	816.07	733.02	810
	Total	(338.92)	149.17	(204.79)	112.65	307.67	154.01	713
	Less: Finance costs	176.44	165.55	189.23	684.97	634.11	1,112.85	87:
	Other un-allocable expenditure							
	Net of unallocable income	(402.97)	(35.78)	(647.33)	(747.52)	(562.87)	(506.07)	490
	Total profit before tax	(112.40)	19.40	253.30	175.20	236.43	(452.77)	(649
	Add: Share of profit/(loss) in Joint ventures	-	-	-	•	-	(2.64)	(3
	Total profit before tax and after share in Joint venture	(112.40)	19.40	253.30	175.20	236.43	(450.14)	(64)
3	SEGMENT ASSETS							4.25
	Software division	1,315.50	1,205.30	1,350.20	1,315.50	1,350.20	1,315.50	1,350
	Equipment division	479.54	216.48	497.06	479.54	497.06	479.54	497
	Theatrical exhibition division	961.53	902.81	622.97	961.53	622.97	7,208.48	622
	Education	-	2 500 46	-			3,848.55	3,47
	Others	2,030.84	2,589.46	2,212.87	2,030.84	2,212.87	2,030.84	2,21
	Unallocable	15,580.61	14,658.19	15,455.10	15,580.61	15,455.10	4,347.58	10,91
	CECNAENT LIA DILITICA	-						
4	SEGMENT LIABILITIES Seftware division	201 55	AE7 40	254.72	204 ==	254.76		
	Software division	201.55	457.48	254.73	201.55	254.73	201.55	254
	Equipment division  Theatrical exhibition division	1 245 56	5.27	1.420.22	6.41	4.46	6.41	
	Theatrical exhibition division  Education	1,245.56	1.23	1,429.22	1,245.56	1,429.22	1,245.56	1,42
-	Others	02.02	F01 F3	125.41		400.55	2,141.42	50:
-	Unallocable	93.92	591.53 7.787.97	126.41	93.92	126.41	93.92	120
	Unanocable	5,039.26	7,787.97	4,691.31	5,039.26	4,691.31	12,152.13	12,885



Chatoment of as	JKTA ARTS LIMIT sets and liabilities as a	t 31 March 2018		(Rs in	
Statement of as	SCLS LIKE 12CH				
	Stand	alone	Consolidated As at		
	As at	As at	As at	31 March 2	
Particulars	31 March 2018	31 March 2017	31 March 2018 (Unaudited)	(Unaudite	
	(Unaudited)	(Unaudited)	(Onaddited)		
ASSETS					
Non-current assets	1,749.74	1,924.50	8,231.89	8,857	
Property, plant and equipment		12.87	92.64	30	
Capital work-in-progress	12.87	1,594.18	1,563.95	1,611	
Investment property	1,548.03	436.69	526.90	639	
Other Intangible assets	392.02	376.54	617.52	404	
Intangible Assets under Development	413.95	370.01			
Financial assets		2 709 08	396.93	532	
Investments	2,571.53	2,708.08	100.00	138	
Loans	3,879.06	4,115.53	1,768.31	1,942	
Others	3,512.43	4,964.94	261.64	213	
Deferred income tax assets ( net)	275.15	228.54	992.25	1,173	
Other non-current assets	781.71	940.79	992.20	2/2.	
Other non-current assets					
Current assets			75.18	82.	
Inventories					
Financial assets	405 10	570.71	1,180.17	1,210.	
Trade receivables	495.19	27.56	275.09	171.	
Cash and cash equivalents	68.04	203.35	205.74	203.	
Bank balances other than above	205.74	1,180.38	1,203.05	731.	
Loans	3,432.51	700.70	828.23	723.	
Others	762.34	381.36	1,139.48	615.	
Other Current assets	542.85	301.30			
	20,643.16	20,366.72	19,458.98	19,283.	
Total Assets				-	
EQUITY AND LIABILITIES					
Equity	1 100 00	1,129.26	1,129.26	1,129.	
Equity Share capital	1,129.26	12,502.80	2,262.53	2,739.3	
Other Equity	12,652.05	12,502.60	321.27	302.	
Minority Interest			321.27		
. li - b : li +i o c					
Non-current liabilities  Financial liablities			4.054.40	(050)	
Borrowings	4,420.99	3,912.74	6,354.42	6,352.	
Other financial liabilities	295.03	308.37	840.56	691.	
Provisions	89.26	112.37	232.79	169.5	
Other non-current liabilities	112.59	126.74	200.09	225.	
				/	
Current liabilities					
Financial liablities	820.00	891.25	1,191.46	1,199.8	
Borrowings	159.70	136.64	2,350.09	2,631.8	
Trade payables	591.47	716.52	2,096.98	1,570.3	
Other financial liabilities	119.22	340.72	2,056.58	1,676.5	
Other current liabilities Provisions	253.59	189.31	422.92	595.8	
			40.450.00	10 202 5	
Total Equity and Liabilities	20,643.16	20,366.72	19,458.98	19,283.7	



	NOTES:						
1	The above financial results have been reviewed by the audit comi						
	The Company has adopted the Indian Accounting Standards (Ind compliance with Indian Accounting Standards (Ind AS) notified 2017 have been restated to comply with Ind AS and to make Review. The Management has exercised necessary diligence to en	hem comparable. To sure that the financi	hese restated re	sequently, resusually, resusua	vever not been so	subjected to Au pany's affairs.	dit or Limited
	In terms of order dated 9.02.2012 passed by the High Court of Jude ('MFSCDC') raised net demand of Rs. 591,966,210 and asked White Review Petitions were heard by High Court and a stay was granted January 2015 against arrears of rent for the years 2000-01 to 2010 Order, till 31 March 2018 Rs 113,538,000 has been paid by the Court MFSCDC challenged the Order of the High Court in the Supreme Court of Maharashtra to make an application to Bombay High Court in the Supreme	tling Woods Internation 30 July 2014. He 3-14 and Rs 4,500,00 mpany and Rs 4,50 disnigh Court. The audit	tional Limited (Wowever, the High 00 per annum from 0,000 has been poissed by the courtinue to make the courti	WIL) to vacate Court ordered me the financial aid by WWIL. To 22nd September 100 to 22nd	the Company/W year 2014-15. As he State Governi ember 2014 with ort on the said m	WIL to pay Rs 10 ment of Maharas to the recourse to the natter.	o vv vvil s 0,038,000 by of the said shtra and e State
	Total remuneration paid to the erstwhile managing director (including 131,906,897 exceeds the limits prescribed under Schedule XIII to the excess remuneration paid (approval received for remuneration applications to the authorities requesting reconsideration/ appropriate Affairs has ordered the Company to recover the excess the authorities to reconsider their Orders and also for his recognishment has been made in these financial results. The auditor	the Companies Act, in aggregating to Resoval for the balance is remuneration paid nition as a profession continue to modify	1956. During the second content of the second content of the financial qualified per their report on the second content of the second content on the secon	year 2011-12, to he financial year ation. Through cial years 2008 erson under the he said matter.	ne Company had ars 2005-06, 200 its various com 3-09 to 2011-12. he Act. Pending	The Company h	08) and made of the Ministry of the Ministry of the task requested is matter, no
	As part of the IND AS conversion of its accounts, the Company dividend on 8% Redeemable Cumulative Preference Shares, issue	d by its subsidiary W	histling Woods In:	stitute Limitea.	This dividend he	d not been reco	unt has been
	Company in its accounts maintained as per the erstwhile Indirectorised by the Company as per IND AS disclosure requirement adequate profits.	its, this amount can	not be recovered	by the Compa	ny irom its subs	idially diffill the s	dosidiary nos
6	recognised by the Company as per IND AS disclosure requirement adequate profits.  The above is an extract of the detailed format of quarter / year explosure Requirements) Regulations, 2015. The full format of the detailed format	its, this amount can ided Financial Result e same is available o	s filed with the St	tock Exchange (	under Regulation	idially diffill the s	dosidiary nos
6	recognised by the Company as per IND AS disclosure requirement adequate profits.  The above is an extract of the detailed format of quarter / year extract.	its, this amount can ided Financial Result e same is available o	s filed with the St	tock Exchange (	under Regulation	idially diffill the s	dosidiary nos
6	recognised by the Company as per IND AS disclosure requirement adequate profits.  The above is an extract of the detailed format of quarter / year explosure Requirements) Regulations, 2015. The full format of the detailed format	its, this amount can ided Financial Result e same is available o	s filed with the St	tock Exchange (	under Regulation	idially diffill the s	dosidiary nos
6	recognised by the Company as per IND AS disclosure requirement adequate profits.  The above is an extract of the detailed format of quarter / year explosure Requirements) Regulations, 2015. The full format of the detailed format	its, this amount can ded Financial Result e same is available o	s filed with the St	tock Exchange ( nge Websites ( as follows :-	under Regulation	idially diffill the s	dosidiary nos
6	recognised by the Company as per IND AS disclosure requirement adequate profits.  The above is an extract of the detailed format of quarter / year explosure Requirements) Regulations, 2015. The full format of the detailed format	its, this amount can ided Financial Result e same is available of ian GAAP and Ind AS Stand	s filed with the St n the Stock Excha	tock Exchange to nge Websites (  as follows:-  Conso 12 months	Inder Regulation	33 of SEBI (Listi	dosidiary nos
7	recognised by the Company as per IND AS disclosure requirement adequate profits.  The above is an extract of the detailed format of quarter / year explications and provided in the provided profits and provided in the provided profits and provided provided profits and provided profits are provided profits and provided provided provided provided provided provided profits and provided provi	its, this amount can ided Financial Result e same is available of ian GAAP and Ind AS Stand 12 months ended -March-	s filed with the St n the Stock Excha are summarised alone 3 months ended -March- 2017	tock Exchange to nge Websites (  Conso 12 months ended -	lidated  3 months ended -March- 2017	33 of SEBI (Listi	dosidiary nos
7	recognised by the Company as per IND AS disclosure requirement adequate profits.  The above is an extract of the detailed format of quarter / year explications and profits (see the control of the detailed format of the detailed format of quarter / year explications (see the control of the detailed format of quarter / year explications (see the control of the detailed format of quarter / year explications (see the control of the detailed format of quarter / year explications (see the control of the detailed format of quarter / year explications (see the control of the detailed format of quarter / year explications (see the control of the detailed format of quarter / year explications (see the control of the detailed format of quarter / year explications (see the control of the detailed format of quarter / year explications (see the control of the detailed format of quarter / year explications (see the control of the control of the control of the detailed format of quarter / year explications (see the control of	its, this amount can ided Financial Result e same is available of ian GAAP and Ind AS Stand 12 months ended -March- 2017	s filed with the St n the Stock Excha are summarised alone 3 months ended -March- 2017	cock Exchange to nge Websites (  Conso  12 months ended - March-2017	lidated  3 months ended -March- 2017	a 33 of SEBI (Listi	dosidiary nos
7	recognised by the Company as per IND AS disclosure requirement adequate profits.  The above is an extract of the detailed format of quarter / year exposure Requirements) Regulations, 2015. The full format of the The reconciliation between financial results as reported under Incomparing Particulars  Particulars  Net profit/(loss) as per Indian GAAP  Fair value adjustments on financial instruments	standarch- 2017 (8,759,685)	alone 3 months ended -March- 2017 2,462,207 887,090	cock Exchange to nge Websites (  Sock Exchange to nge Websites (  Conso  12 months ended - March-2017 (78,029,955)	lidated 3 months ended -March- 2017 8,892,944	a 33 of SEBI (Listi	dosidiary nos
7	recognised by the Company as per IND AS disclosure requirement adequate profits.  The above is an extract of the detailed format of quarter / year exposed poisclosure Requirements) Regulations, 2015. The full format of the The reconciliation between financial results as reported under Inc.  Particulars  Net profit/(loss) as per Indian GAAP  Fair value adjustments on financial instruments  Amortised cost adjustments on financial instruments	standarch- 2017 (8,759,685) 2,255,164	s filed with the Stock Exchange alone 3 months ended -March-2017 2,462,207 887,090 7,004,572	cock Exchange inge Websites (  Sock Exchange inge Websites (  Conso  12 months ended - March-2017 (78,029,955) 4,029,197	lidated 3 months ended -March- 2017 8,892,944 2,443,248	a 33 of SEBI (Listi	dosidiary nos
7	recognised by the Company as per IND AS disclosure requirement adequate profits.  The above is an extract of the detailed format of quarter / year exposed profits (and the profit of the detailed format of the detailed format of the Disclosure Requirements) Regulations, 2015. The full format of the The reconciliation between financial results as reported under Incomparison (and the profit of the detailed format of the Disclosure Requirements as reported under Incomparison (and the profit of the detailed format of the Disclosure Requirements as reported under Incomparison (and the profit of the detailed format of the Disclosure Requirements as reported under Incomparison (and the profit of the detailed format of the Disclosure Requirements are reported under Incomparison (and the profit of the detailed format of the Disclosure Requirements are reported under Incomparison (and the profit of the profit of the Disclosure Requirements) as reported under Incomparison (and the profit of th	Stand 12 months ended -March- 2017 (8,759,685) 2,255,164 19,616,206	s filed with the Stock Exchange are summarised alone 3 months ended -March-2017 2,462,207 887,090 7,004,572 (232,665)	cock Exchange inge Websites (  Conso  12 months ended - March-2017 (78,029,955) 4,029,197 2,650,519	lidated 3 months ended -March- 2017 8,892,944 2,443,248 3,082,950 (2,612,230)	33 of SEBI (Listi	dosidiary nos
7	recognised by the Company as per IND AS disclosure requirement adequate profits.  The above is an extract of the detailed format of quarter / year exposed poisclosure Requirements) Regulations, 2015. The full format of the The reconciliation between financial results as reported under Incomparison Particulars  Particulars  Net profit/(loss) as per Indian GAAP  Fair value adjustments on financial instruments  Amortised cost adjustments on finacial instruments  Expected Credit Loss provisioning  Depreciation and amortisation due to recognition of assets	standarch- and Stand and GAAP and Ind AS  Stand and March- 2017 (8,759,685) 2,255,164 19,616,206 (322,911)	s filed with the St n the Stock Excha alone 3 months ended -March- 2017 2,462,207 887,090 7,004,572 (232,665) (1,451,591)	Conso 12 months ended - March-2017 (78,029,955) 4,029,197 2,650,519 (3,770,835)	lidated 3 months ended -March- 2017 8,892,944 2,443,248 3,082,950 (2,612,230)	33 of SEBI (Listi	dosidiary nos
7	recognised by the Company as per IND AS disclosure requirement adequate profits.  The above is an extract of the detailed format of quarter / year exposed profits (and the profit of the detailed format of the detailed format of the Disclosure Requirements) Regulations, 2015. The full format of the The reconciliation between financial results as reported under Incomparison (and the profit of the detailed format of the Disclosure Requirements as reported under Incomparison (and the profit of the detailed format of the Disclosure Requirements as reported under Incomparison (and the profit of the detailed format of the Disclosure Requirements as reported under Incomparison (and the profit of the detailed format of the Disclosure Requirements are reported under Incomparison (and the profit of the detailed format of the Disclosure Requirements are reported under Incomparison (and the profit of the profit of the Disclosure Requirements) as reported under Incomparison (and the profit of th	Stand 12 months ended -March- 2017 (8,759,685) 2,255,164 19,616,206 (322,911) (5,806,366)	s filed with the St n the Stock Excha alone 3 months ended -March- 2017 2,462,207 887,090 7,004,572 (232,665) (1,451,591)	Conso 12 months ended - March-2017 (78,029,955) 4,029,197 2,650,519 (3,770,835) (5,806,366)	lidated 3 months ended -March- 2017 8,892,944 2,443,248 3,082,950 (2,612,230) (1,451,592) 4,495,606	33 of SEBI (Listi	dosidiary nos
7	recognised by the Company as per IND AS disclosure requirement adequate profits.  The above is an extract of the detailed format of quarter / year exposed poisclosure Requirements of Regulations, 2015. The full format of the The reconciliation between financial results as reported under Incomparison of Particulars  Net profit/(loss) as per Indian GAAP  Fair value adjustments on financial instruments  Amortised cost adjustments on finacial instruments  Expected Credit Loss provisioning  Depreciation and amortisation due to recognition of assets  Deferred tax impact on above adjustments	Stand 12 months ended -March- 2017 (8,759,685) 2,255,164 19,616,206 (322,911) (5,806,366) 4,748,499	alone 3 months ended -March- 2017 2,462,207 887,090 7,004,572 (232,665) (1,451,591) 5,949,876	Conso 12 months ended - March-2017 (78,029,955) 4,029,197 2,650,519 (3,770,835) (5,806,366) 3,294,228	lidated 3 months ended -March- 2017 8,892,944 2,443,248 3,082,950 (2,612,230) (1,451,592) 4,495,606 14,850,926	33 of SEBI (Listi	dosidiary nos
7	recognised by the Company as per IND AS disclosure requirement adequate profits.  The above is an extract of the detailed format of quarter / year exposed poisclosure Requirements) Regulations, 2015. The full format of the The reconciliation between financial results as reported under Incomparison Particulars  Particulars  Net profit/(loss) as per Indian GAAP  Fair value adjustments on financial instruments  Amortised cost adjustments on finacial instruments  Expected Credit Loss provisioning  Depreciation and amortisation due to recognition of assets	Stand 12 months ended -March- 2017 (8,759,685) 2,255,164 19,616,206 (322,911) (5,806,366) 4,748,499 11,730,907	alone 3 months ended -March- 2017 2,462,207 887,090 7,004,572 (232,665) (1,451,591) 5,949,876 14,619,488	Conso 12 months ended - March-2017 (78,029,955) 4,029,197 2,650,519 (3,770,835) (5,806,366) 3,294,228 (77,633,212)	lidated 3 months ended -March- 2017 8,892,944 2,443,248 3,082,950 (2,612,230) (1,451,592) 4,495,606 14,850,926 (12,163)	33 of SEBI (Listi	dosidiary nos
7	recognised by the Company as per IND AS disclosure requirement adequate profits.  The above is an extract of the detailed format of quarter / year exposed profits (Particulars) Regulations, 2015. The full format of the The reconciliation between financial results as reported under Incomparity (Ioss) as per Indian GAAP  Fair value adjustments on financial instruments  Amortised cost adjustments on finacial instruments  Expected Credit Loss provisioning  Depreciation and amortisation due to recognition of assets  Deferred tax impact on above adjustments  Other comprehensive income (OCI) (net of tax)	standard Sta	s filed with the St n the Stock Excha are summarised alone 3 months ended -March- 2017 2,462,207 887,090 7,004,572 (232,665) (1,451,591) 5,949,876 14,619,488 692,409 15,311,897	cock Exchange inge Websites (  as follows :-  Conso 12 months ended - March-2017 (78,029,955) 4,029,197 2,650,519 (3,770,835) (5,806,366) 3,294,228 (77,633,212) (12,163) (77,645,375)  n to current quant	Inder Regulation NSE and BSE).  lidated 3 months ended -March- 2017 8,892,944 2,443,248 3,082,950 (2,612,230) (1,451,592) 4,495,606 14,850,926 (12,163) 14,838,763	ion.	absidiary nos
7	recognised by the Company as per IND AS disclosure requirement adequate profits.  The above is an extract of the detailed format of quarter / year endisclosure Requirements) Regulations, 2015. The full format of the The reconciliation between financial results as reported under Incompared Particulars  Net profit/(loss) as per Indian GAAP  Fair value adjustments on financial instruments  Amortised cost adjustments on finacial instruments  Expected Credit Loss provisioning  Depreciation and amortisation due to recognition of assets  Deferred tax impact on above adjustments  Other comprehensive income (OCI) (net of tax)  Total comprehensive income under Ind AS	standard Sta	s filed with the St n the Stock Excha are summarised alone 3 months ended -March- 2017 2,462,207 887,090 7,004,572 (232,665) (1,451,591) 5,949,876 14,619,488 692,409 15,311,897	cock Exchange inge Websites (  as follows :-  Conso 12 months ended - March-2017 (78,029,955) 4,029,197 2,650,519 (3,770,835) (5,806,366) 3,294,228 (77,633,212) (12,163) (77,645,375)  n to current quant	lidated 3 months ended -March- 2017 8,892,944 2,443,248 3,082,950 (2,612,230) (1,451,592) 4,495,606 14,850,926 (12,163) 14,838,763	ion.	dosidiary nos
7	recognised by the Company as per IND AS disclosure requirement adequate profits.  The above is an extract of the detailed format of quarter / year endisclosure Requirements) Regulations, 2015. The full format of the The reconciliation between financial results as reported under Incompared Particulars  Net profit/(loss) as per Indian GAAP  Fair value adjustments on financial instruments  Amortised cost adjustments on finacial instruments  Expected Credit Loss provisioning  Depreciation and amortisation due to recognition of assets  Deferred tax impact on above adjustments  Other comprehensive income (OCI) (net of tax)  Total comprehensive income under Ind AS	standard Sta	s filed with the St n the Stock Excha are summarised alone 3 months ended -March- 2017 2,462,207 887,090 7,004,572 (232,665) (1,451,591) 5,949,876 14,619,488 692,409 15,311,897	cock Exchange inge Websites (  as follows :-  Conso 12 months ended - March-2017 (78,029,955) 4,029,197 2,650,519 (3,770,835) (5,806,366) 3,294,228 (77,633,212) (12,163) (77,645,375)  n to current quant	Inder Regulation NSE and BSE).  lidated 3 months ended -March- 2017 8,892,944 2,443,248 3,082,950 (2,612,230) (1,451,592) 4,495,606 14,850,926 (12,163) 14,838,763	ion.	dosidiary nos
7	recognised by the Company as per IND AS disclosure requirement adequate profits.  The above is an extract of the detailed format of quarter / year endisclosure Requirements) Regulations, 2015. The full format of the The reconciliation between financial results as reported under Incompared Particulars  Net profit/(loss) as per Indian GAAP  Fair value adjustments on financial instruments  Amortised cost adjustments on finacial instruments  Expected Credit Loss provisioning  Depreciation and amortisation due to recognition of assets  Deferred tax impact on above adjustments  Other comprehensive income (OCI) (net of tax)  Total comprehensive income under Ind AS	standard Sta	s filed with the St n the Stock Excha are summarised alone 3 months ended -March- 2017 2,462,207 887,090 7,004,572 (232,665) (1,451,591) 5,949,876 14,619,488 692,409 15,311,897	cock Exchange inge Websites (  as follows :-  Conso 12 months ended - March-2017 (78,029,955) 4,029,197 2,650,519 (3,770,835) (5,806,366) 3,294,228 (77,633,212) (12,163) (77,645,375)  n to current quant	Inder Regulation NSE and BSE).  lidated 3 months ended -March- 2017 8,892,944 2,443,248 3,082,950 (2,612,230) (1,451,592) 4,495,606 14,850,926 (12,163) 14,838,763	ion.	dosidiary nos
8	recognised by the Company as per IND AS disclosure requirement adequate profits.  The above is an extract of the detailed format of quarter / year endisclosure Requirements) Regulations, 2015. The full format of the The reconciliation between financial results as reported under Inc.  Particulars  Net profit/(loss) as per Indian GAAP  Fair value adjustments on financial instruments  Amortised cost adjustments on financial instruments  Expected Credit Loss provisioning  Depreciation and amortisation due to recognition of assets  Deferred tax impact on above adjustments  Other comprehensive income (OCI) (net of tax)  Total comprehensive income under Ind AS  Figures for the corresponding period of the previous year have be	standard Sta	s filed with the St n the Stock Excha are summarised alone 3 months ended -March- 2017 2,462,207 887,090 7,004,572 (232,665) (1,451,591) 5,949,876 14,619,488 692,409 15,311,897	Conso 12 months ended - March-2017 (78,029,955) 4,029,197 2,650,519 (3,770,835) (5,806,366) 3,294,228 (77,633,212) (12,163) (77,645,375)	lidated 3 months ended -March- 2017 8,892,944 2,443,248 3,082,950 (2,612,230) (1,451,592) 4,495,606 14,850,926 (12,163) 14,838,763  arter's presentate half of the Boar Rahul Puri	ion.	dosidiary nos
8	recognised by the Company as per IND AS disclosure requirement adequate profits.  The above is an extract of the detailed format of quarter / year en Disclosure Requirements) Regulations, 2015. The full format of the The reconciliation between financial results as reported under Inconciliation between financial results as reported under Inconciliation between financial results as reported under Inconciliation between financial instruments  Net profit/(loss) as per Indian GAAP  Fair value adjustments on financial instruments  Amortised cost adjustments on financial instruments  Expected Credit Loss provisioning  Depreciation and amortisation due to recognition of assets  Deferred tax impact on above adjustments  Other comprehensive income (OCI) (net of tax)  Total comprehensive income under Ind AS  Figures for the corresponding period of the previous year have be recognition of the previous year have be recognition.	standard Sta	s filed with the St n the Stock Excha are summarised alone 3 months ended -March- 2017 2,462,207 887,090 7,004,572 (232,665) (1,451,591) 5,949,876 14,619,488 692,409 15,311,897	Conso 12 months ended - March-2017 (78,029,955) 4,029,197 2,650,519 (3,770,835) (5,806,366) 3,294,228 (77,633,212) (12,163) (77,645,375)	Inder Regulation NSE and BSE).  lidated 3 months ended -March- 2017 8,892,944 2,443,248 3,082,950 (2,612,230) (1,451,592) 4,495,606 14,850,926 (12,163) 14,838,763	ion.	dosidiary nos




## PRESS RELEASE

# 24th May 2018, Mumbai

Mukta Arts Limited has seen its consolidated turnover grow from Rs 109 crores to Rs 135 crores in 2018 and losses after tax have fallen from Rs 8 crores in 2017 to less than Rs 5 crores. Group EBITDA also saw growth, up 36% from Rs 14 crores to Rs 19 crores.

Whistling Woods International, its subsidiary in the education business posted a 17% growth in its turnover achieving Rs 41 crores and profit after tax of Rs 1.4 crores. It ended the year with 950 students as against 750 in 2017.

Mukta A2 Cinemas, now a subsidiary, completed its full year of operations as a separate entity and posted a turnover of Rs 59.9 crores up 25% from a comparable business division last year and an EBITDA of Rs 3.3 crores. Footfalls grew to 40.13 lacs from 36.58 lacs when this business was a division of Mukta Arts Limited.



Phone No.: 2887 8000

2887 0069

### Uttam Abuwala & Co.

Website: http://www.uttamabuwala.com

Chartered Accountants

#### Independent Auditor's Report on the Statement of standalone financial results

To The Board of Directors Mukta Arts Limited

- We have audited the accompanying statement of Standalone Financial Results of M/s Mukta Arts Limited ("the Company") for the Quarter and year ended March 31, 2018 ("the statement") attached herewith, being submitted by the company pursuant to the requirement of Regulation 33 of SEBI (Listing Obligation and Disclosure Requirement) Regulations, 2015, read with SEBI Circular No. CIR/CFD/FAC/62/2016 dated July 5, 2016.
- This Statement, which is the responsibility of the Company's Management and approved by the Board of Directors, has been compiled from the related standalone financial statements which have been prepared in accordance with the Indian Accounting Standards ('Ind AS') prescribed under Section 133 of the Companies Act, 2013 read with relevant rules issued thereunder and other accounting principles generally accepted in India. Our responsibility is to express an opinion on the Statement based on our audit of such standalone financial statements.
- We conducted our audit in accordance with the Standards on Auditing issued by Institute of Chartered Accountant of India. Those Standards requires that we comply with ethical requirements and plan and perform the audit to obtain reasonable assurance as to whether the financial statements are free of material misstatement.

An audit involves performing procedures to obtain audit evidence about the amounts and the disclosures in the financial statements. The procedures selected depend on the auditor's judgment, including the assessment of the risks of material misstatement of the financial statements, whether due to fraud or error. In making those risk assessments, the auditor considers internal financial control relevant to the Company's preparation of the financial statements that give a true and fair view in order to design audit procedures that are appropriate in the circumstances, but not for the purpose of expressing an opinion on whether the Company has in place an adequate internal financial controls system over financial reporting and the operating effectiveness of such controls. An audit also includes evaluating the appropriateness of the accounting policies used and the reasonableness of the accounting estimates made by the Company's Directors, as well as evaluating the overall presentation of the financial statements.

We believe that the audit evidence obtained by us is sufficient and appropriate to provide a basis for our audit opinion.



Head Office: 409/410 Abuwala House, Gundecha Industrial Complex, Next to Big Bazaar, Akurli Road, Kandivali (East), Mumbai - 400 101.

Branch Offices: Pune, Nashik, Jodhpur, Hyderabad, Abu Road, Chandigarh, Agra, Bhopal

## Uttam Abuwala & Co.

## Website: http://www.uttamabuwala.com

Chartered Accountants

### Basis of Qualified Opinion

4. As at March 31, 2018, the company's investment in its subsidiary (including deemed investment), Whistling woods International Limited (WWIL) a joint venture between the company and Maharashtra Film, Stage and Cultural Development Corporation Limited (MFSCDCL), aggregates to Rs. 39,95,11,218 /- and loans and advances, deposits and rent receivable aggregate to Rs. 24,61,16,550/- recoverable from WWIL. As fully explained in Note 3 to the accompanying audited financial statements, the Order of February 9, 2012 passed by the High Court of judicature at Bombay ('High Court'), had quashed the joint Venture Agreement ('JVA') between the company and Maharashtra Film Stage Cultural Development Corporation ('MFSCDCL'). Maharashtra Film Stage and Cultural Development Corporation ('MFSCDC') raised net demand of Rs. 59,19,66,210/- and asked WWIL to vacate the premises. WWIL's petition for special leave to appeal filed with the Supreme Court of India had also been dismissed. The Company and WWIL had filed application to review the said order with the High Court and an Interim stay was granted on July 30, 2014 which required deposit of Rs.10,00,38,000/- by January 2015 against payment of arrears of rent for the year 2000-01 to 2013-14 and payment of Rs.45,00,000/- per annum from Financial Year 2014-15 till the settlement of the case, to MFSCDCL. As per the terms of the said Order, till 31 March 2018 Rs 11,35,38,000/- has been paid by the Company and Rs 4,500,000 has been paid by WWIL. The State Govt. of Maharashtra and MFSCDCL challenged the order of the High Court in the Supreme Court which was dismissed by the Supreme Court on September 22, 2014. The amount so paid / being paid by the Company have been accounted under Non - Current Other Financial Assets in the Standalone Financial Statements to be adjusted on the settlement of the case.

Further, WWIL's net worth stands fully eroded as at March 31, 2018. Having regard to the circumstances explained above and pending final outcome of the matter under litigation, the Company has not made any adjustment to the carrying value of investment in and amounts due from WWIL and the deposit paid consequent to the High Court's Orders. Accordingly the impact on the carrying value of investments, recoverability of loans and advances and consequential impact on loss for the year and reserves is not determinable.

5. As explained in Note 4 to the accompanying un-audited financial results, remuneration paid to the erstwhile managing director (including as film director fees) for earlier financial years from 2005-06 to 2014-15 (total remuneration paid aggregates to Rs.13,19,06,897/-) is in excess of the limits prescribed under Schedule XIII to the Companies Act, 2013. During the year 2011-12, the Company had received approval for part of excess remuneration paid (approval received for remuneration aggregating to Rs. 2,52,00,000/- for the financial years 2005-06, 2006-07, 2007-08) and made applications to the authorities requesting consideration/approval for the balance excess remuneration and for recognition of the erstwhile managing director as professionally qualified person under the Companies Act, 1956. Through its various communications, the Ministry of Corporate Affairs has directed the Company to recover the excess remuneration paid during the financial years 2008-09 to 2011-12. The company has requested the authorities to reconsider their Orders in respect of the above and also for his recognition as a professionally qualified person under this Act. Pending conclusion of this matter, no adjustment has been made in these standalone financial results.

Head Office: 409/410 Abuwala House, Gundecha Industrial Complex, Next to Big Bar

Akurli Road, Kandivali (East), Mumbai – 400 101.

Branch Offices: Pune, Nashik, Jodhpur, Hyderabad, Abu Road, Chandigarh, Agra, Bhopal

2887 0069

# Uttam Abuwala & Co.

### Website: http://www.uttamabuwala.com Chartered Accountants

- 6. In our opinion and to the best of our information and according to the explanations given to us, subject to the matters referred to in Basis of Qualified Opinion paragraphs 3 and 4 above, the outcome and consequent adjustment to these financial results of which cannot be presently determined, the Statement:
  - i. is presented in accordance with the requirements of Regulation 33 of the SEBI (Listing Obligations and Disclosure Requirements) Regulations, 2015, as modified by Circular No. CIR/CFD/FAC/62/2016 dated July 5, 2016 and;
  - ii. gives a true and fair view of the Net Profit and other financial information for the year ended March 31, 2018.
- 7. The Statement includes the results for the Quarter ended March 31, 2018 being the balancing figure between audited figures in respect of full financial year and the published year to date figures up to the third quarter of the current financial year which were subject to limited review by us.
- 8. The previously issued comparative financial information of the Company for the quarter and year ended March 31, 2017 included in the accompanying Statement has been prepared after adjusting the previously issued financial information prepared in accordance with the Companies (Accounting Standards) Rules, 2006 to comply with Ind AS. Adjustment made to previously issued said comparative financial information to comply with Ind AS, have been audited by us.

Mumbal

For Uttam Abuwala & Co

Chartered Accountants

Firm No. 111184W

CA Prerak Agarwal

(Partner)

Membership No.: 158844

Date: May 24, 2018 Place: Mumbai

Branch Offices: Pune, Nashik, Jodhpur, Hyderabad, Abu Road, Chandigarh, Agra, Bhopal Email: uttam@uttamabuwala.com

Scanned by CamScanner

# Uttam Abuwala & Co.

Website: http://www.uttamabuwala.com

Chartered Accountants

### Independent Auditor's Report on the Statement of Consolidated Financial Results

To
The Board of Directors
Mukta Arts Limited

- 1. We have audited the accompanying Statement of Consolidated Financial Results of M/s Mukta Arts Limited ("the Parent") and its subsidiaries (the Parent and its subsidiaries together referred to as "the Group") for the Year ended March 31, 2018 ("the Statement"), being submitted by the Parent pursuant to the requirement of attached herewith, being submitted by the company pursuant to the requirement of Regulation 33 of SEBI (Listing Obligation and Disclosure Requirement) Regulations, 2015, read with SEBI Circular No. CIR/CFD/FAC/62/2016 dated July 5, 2016.
- 2. This Statement, which is the responsibility of the Parent's Management and approved by the Board of Directors, has been compiled from the related consolidated financial statements which have been prepared in accordance with the Indian Accounting Standards ('Ind AS') prescribed under Section 133 of the Companies Act, 2013 read with relevant rules issued thereunder and other accounting principles generally accepted in India. Our responsibility is to express an opinion on the Statement based on our audit of such consolidated financial statements.
- 3. We conducted our audit in accordance with the Standards on Auditing issued by Institute of Chartered Accountant of India. Those Standards requires that we comply with ethical requirements and plan and perform the audit to obtain reasonable assurance as to whether the financial statements are free of material misstatement.

An audit involves performing procedures to obtain audit evidence about the amounts and the disclosures in the financial statements. The procedures selected depend on the auditor's judgment, including the assessment of the risks of material misstatement of the financial statements, whether due to fraud or error. In making those risk assessments, the auditor considers internal financial control relevant to the Company's preparation of the financial statements that give a true and fair view in order to design audit procedures that are appropriate in the circumstances, but not for the purpose of expressing an opinion on whether the Company has in place an adequate internal financial controls system over financial reporting and the operating effectiveness of such controls. An audit also includes evaluating the appropriateness of the accounting policies used and the reasonableness of the accounting estimates made by the Company's Directors, as well as evaluating the overall presentation of the financial statements.

We believe that the audit evidence obtained by us is sufficient and appropriate to provide a basis for our audit opinion.

Head Office: 409/410 Abuwala House, Gundecha Industrial Complex, Next to Big Bazaar, Akurli Road, Kandivali (East), Mumbai – 400 101.

Branch Offices: Pune, Nashik, Jodhpur, Hyderabad, Abu Road, Chandigarh, Agra, Bhopal Email: uttam@uttamabuwala.com

anned by CamScanner

# Uttam Abuwala & Co.

### Website: http://www.uttamabuwala.com

Chartered Accountants

These consolidated yearly results include the yearly financial results of the following eight entities, in addition to the Parent entity 'Mukta Arts Limited':

#### Subsidiaries:

- Mukta Creative Ventures Limited (Formerly known as Coruscant Tec Private Limited)
- Whistling Woods International Limited
- Mukta Tele Media Limited
- iv. Connect.1 Limited
- Mukta A2 Multiplex SPC (incorporated in Bahrain)
- vi. Mukta A2 Cinemas Limited

#### Joint Venture:

i. Mukta VN Films Limited

and

#### Step Down subsidiary:

i. Whistling Woods International Foundation (100% Subsidiary of Whistling Woods International Limited)

Out of the above, the audited consolidated financial results include the financial results of One subsidiary, which has been audited by us (whose financial results reflect total revenues of Rs.59,63,31,734 /-, Net loss after tax of Rs. 3,89,88,868/-and total comprehensive income for the year of Rs. (3,84,55,548)/- for year ended March 31, 2018), and financial results of Five subsidiaries and One step down subsidiary, which are audited by other auditors (whose financial results reflect total revenues of Rs. 54,54,19,301/-, Net loss after tax of Rs. 2,36,06,752/- and total comprehensive income for the year of Rs. (2,48,17,132)/- for year ended March 31, 2018, as considered in the Statement). Our conclusion is not modified in respect of this matter.

5. As at March 31, 2018, the company's investment in its subsidiary (including deemed investment), Whistling woods International Limited (WWIL) a joint venture between the company and Maharashtra Film, Stage and Cultural Development Corporation Limited (MFSCDCL), aggregates to Rs. 39,95,11,218 /- and loans and advances, deposits and rent receivable aggregate to Rs. 24,61,16,550/- recoverable from WWIL. As fully explained in Note 3 to the accompanying audited financial statements, the Order of February 9, 2012 passed by the High Court of judicature at Bombay ('High Court'), had quashed the joint Venture Agreement ('JVA') between the company and Maharashtra Film Stage Cultural Development Corporation ('MFSCDCL'). Maharashtra Film Stage and Cultural Development Corporation ('MFSCDC') raised net demand of Rs. 59,19,66,210/- and asked WWIL to vacate the premises. WWIL's petition for special leave to appeal filed with the Supreme Court of India had also been dismissed. The Company and WWIL had filed application to review the said order with the High Court and an Interim stay was granted on July 30, 2014 which required deposit of Rs. 10,00,38,000/- by January 2015 against payment of arrears of rent for the year 2000-01 to 2013-14 and payment of Rs.45,00,000/- per annum from Financial Year 2014-15 till the settlement of the case, to MFSCDCL. As per the terms of the said Order, till 31 March 2018 Rs 11,35,38,000/- has

Head Office: 409/410 Abuwala House, Gundecha Industrial Complex, Next to Big Bazaar,

Akurli Road, Kandivali (East), Mumbai – 400 101.

Branch Offices: Pune, Nashik, Jodhpur, Hyderabad, Abu Road, Chandigarh, Agra, Bhandhai

## Uttam Abuwala & Co.

Website: http://www.uttamabuwala.com

Chartered Accountants

been paid by the Company and Rs 45,00,000/- has been paid by WWIL. The State Govt. of Maharashtra and MFSCDCL challenged the order of the High Court in the Supreme Court which was dismissed by the Supreme Court on September 22, 2014. The amount so paid / being paid by the Company have been accounted under Non - Current Other Financial Assets in the Standalone Financial Statements to be adjusted on the settlement of the case.

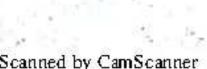
Further, WWIL's net worth stands fully eroded as at March 31, 2018. Having regard to the circumstances explained above and pending final outcome of the matter under litigation, the Company has not made any adjustment to the carrying value of investment in and amounts due from WWIL and the deposit paid consequent to the High Court's Orders. Accordingly the impact on the carrying value of investments, recoverability of loans and advances and consequential impact on loss for the year and reserves is not determinable.

- 6. As explained in Note 4 to the accompanying standalone financial statements of Mukta Arts Limited, remuneration paid to the erstwhile managing director (including as film director fees) for earlier financial years from 2005-06 to 2014-15 (total remuneration paid aggregates to Rs. 13,19,06,897/-) is in excess of the limits prescribed under Schedule XIII to the Companies Act, 2013. During the year 2011-12, the Parent Company had received approval for part of excess remuneration paid (approval received for remuneration aggregating to Rs. 2,52,00,000/- for the financial years 2005-06, 2006-07, 2007-08) and made applications to the authorities requesting consideration/approval for the balance excess remuneration and for recognition of the erstwhile managing director as professionally qualified person under the Companies Act, 1956. Through its various communications, the Ministry of Corporate Affairs has directed the Company to recover the excess remuneration paid during the financial years 2008-09 to 2011-12. The company has requested the authorities to reconsider their Orders in respect of the above and also for his recognition as a professionally qualified person under this Act. Pending conclusion of this matter, no adjustment has been made in these standalone financial results.
- 7. The WWIL has disputed the demand from Income-tax authorities aggregating to Rs. 5,060,764 (including interest Rs. 1,902,995) [March 31, 2017: Rs. 5,060,974 (including interest of Rs. 1,902,995)] for the financial years ended March 31, 2004 (Assessment Year 2004-05) and March 31, 2005 (Assessment Year 2005-06). No provision has been made in this regard. Had the Company accrued for this liability, the profit for the year in the standalone Ind AS financial statements at March 31, 2018 would have been lower by Rs. 5,060,764 (March 31, 2017: Rs. 5,060,974). Refer Note 28(b) of the standalone Ind AS financial statements.
- 8. Based on our review conducted as above and management certified accounts as referred to above, except for matter relating to income tax disputes referred to in paragraph 7 above, for the matter relating to remuneration to the erstwhile managing director referred to in paragraph 6 above and for the matters relating to the investment in and loans and advances recoverable from WWIL referred to in paragraph 5 above, the outcome and consequent adjustment to the audited financial results of which cannot be presently determined, nothing has come to our attention that causes us to believe that the accompanying statement of audited financial results prepared in accordance with the applicable Indian Accounting Standards (Ind AS) prescribed under Section 133 of the Companies Act, 2013 read with relevant rules issued thereunder and other accounting principles generally accepted in India, has not disclosed the information required to be disclosed in terms of Regulations 33 of the Securities Exchange Board of India (Listing Obligations and Disclosure Requirements) Regulations, 2015 and SEBI Circular dated July 5, 2016 including the manner in which it is to be disclosed, or that it contains any material misstatement.

Head Office: 409/410 Abuwala House, Gundecha Industrial Complex, Next to Big Bazaet Akurli Road, Kandivali (East), Mumbai – 400 101.

Branch Offices: Pune, Nashik, Jodhpur, Hyderabad, Abu Road, Chandigarh, Agra Bhopal

Email: uttam@uttamabuwala.com



redument

# Uttam Abuwala & Co.

Website: http://www.uttamabuwala.com

Chartered Accountants

- 9. The Statement includes the results for the Quarter ended March 31, 2018 being the balancing figure between audited figures in respect of the full financial year and the published year to date figures up to the third quarter of the current financial year which were subject to limited review by us.
- 10. The comparative financial information of the Group for the quarter and year ended March 31, 2017, have been prepared after adjusting the previously issued consolidated financial information prepared in accordance with the Companies (Accounting Standards) Rules, 2006 to comply with Ind AS. Adjustments made to the previously issued consolidated financial information to comply with Ind AS have been audited by us.

Mumbaj

\* sine

For Uttam Abuwala & Co

Chartered Accountants Firm No. 111184W

vien ak

CA. Prerak Agarwal

(Partner)

Membership No.: 158844

Date: May 24, 2018 Place: Mumbai

Branch Offices: Pune, Nashik, Jodhpur, Hyderabad, Abu Road, Chandigarh, Agra, Bhopal